

SpringFast®

ANKIN,

WIRE PROTECTION GROMMET EDGING

FM Series Benefits:

- Flush Mounting
- Low Profile
- Abrasion Resistant
- Polyamide Encapsulated
- Substrate
- Chemical Resistant
- No Adhesives
- No EPA Insurance
- Speed Of Application
- UL94 V-0
- FAR 25.601
- FAR 25.853 (v) Grommets

New, flush mounting FM series

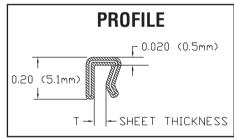
Spring-Fast® wire protection grommet edgings are the most durable, reliable and fastest to apply with finger pressure or with the Roll-Fast™ application tool.

The grip strength of the stainless steel substrate assures meeting the Shock and Vibration requirements of MIL-STD-1344, Method 2005, and the polyamide finish provides high dielectric strength and abrasion, chemical and salt spray resistance.

Other attributes include flammability standards of UL94 V-0 and FAR 25.853 (v) (grommets) and an operating temperature range of $-40^{\circ}/285^{\circ}$ F ($-40^{\circ}/140^{\circ}$ C).

The flush mounting of one castle of each pair of gripping castles enhances the smoothness of the FM Series in its application. Its multi-axis flexibility is applicable to square inside corners, and outside corners with a minimum .250 (6mm) radii.









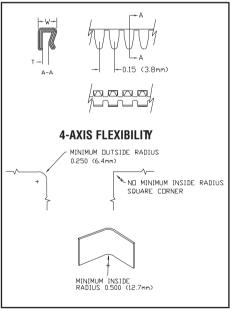




Due to sheet thickness tolerances and finishes, end user should determine product sizes by trial. When sheet thickness is at the maximum for the grommet chosen, end user may use a rubber mallet to set, or try the next size larger grommet.

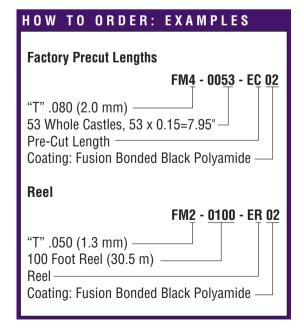
QUALIFICATIONS			
Flexibility	Multi Axis		
Substrate	Type 304 Stainless Steel		
Finish	Polyamide: Color: Black		
Taber Abrasion Resistance	ASTM 01044 1 kg load C17 Wheel 25 mg loss 1000 cycles		
Vicat Softening Point per ASTM D01525 Rate B	Substrate Finish: IS00306 356°F (181°C)		
Operating Temperature Range	-40°/285°F (-40°/140°C)		
Salt Spray	Per ASTM B117 2000 Hours		
	MIL-STD-202, Method 301		
Immersion	Per NASM22529 • Skydrol Compatible Superior Chemical Resistance		
Random Shock & Vibration	MIL-STD-1344, Method 2005.1 Test Condition VI, Letter J Duration 8 hours longitudinal and 8 hours perpendicular. Rms G 41.7		
Flammability	UL94V-0 — File No. E113553 NZMT2 • MIL-STD-2025, Method 111A FAR 25.601 • FAR 25.853 (v) • Telcordia GR-63-CORE		
Dielectric Strength Volts 60 Hz per NASM22529, Section 3.2.1	1200 volts		

Spring-Fast® Cutter Cart™ Full By-Pass Shears No. 830 PS Roll-Fast™ No. 840 R





PRODUCT SIZES		
Product Size	T Sheet Thickness Inches (mm)	W
2	.044056 (1.1 - 1.4)	
3	.055069 (1.4 - 1.7)	0.14 (3.6)
4	.069090 (1.7 - 2.3)	



The information contained in this catalog is based on our experience to date and is believed to be reliable. It is intended as a guide for use by persons having technical skill at their discretion and risk. We do not guarantee favorable results or assume any liability in connection with its use. Dimensions contained herein are for reference purposes only. For specific dimensional requirements, consult the factory. This publication is not to be taken as a license to operate under, or a recommendation to infringe any existing patents. This supersedes and voids all previous literature, etc. Device Technologies, Inc. expressly disclaims any and all express or implied warranties concerning its products including without limitation, warranty of fitness for a particular purpose and warranty of merchantability.